Your Free Trial with REsimplifi Data in SiteSeer

What is REsimplifi Data? REsimplifi offers a comprehensive and accurate database of commercial real estate listings. With over 200,000 active listings updated weekly, it covers a wide variety of property types available for sale or lease. This means you have access to the latest market opportunities.

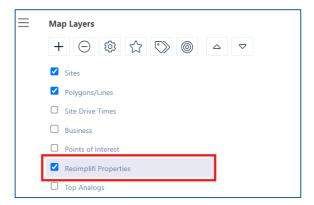
Getting Started

1. Zoom into a Market:

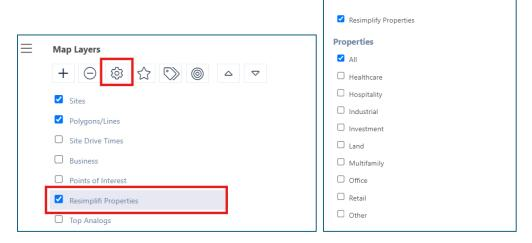
 Begin by zooming into the specific market or region you want to analyze within the SiteSeer platform.

2. Open Layer Control:

o In the Layer Control panel, you'll now see a new layer labeled "REsimplifi Properties". Turn on this layer to view all available properties on the map.

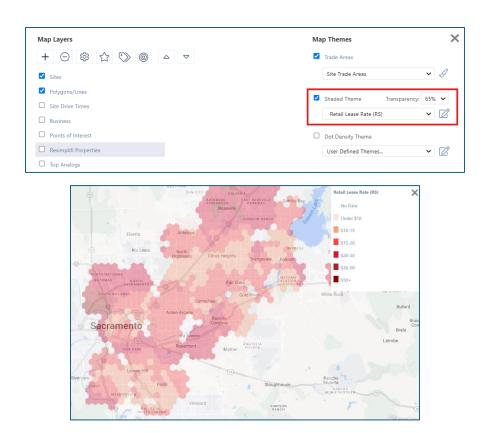


 Drill down to specific property type by clicking on the gear icon, allowing you to filter properties based on your criteria (retail, office, land etc.).



3. New "Retail Lease Rate" and "Office Lease Rate" Themes:

 Utilize these new themes to view average lease rates for retail or office properties within your map view. Note that each hex is colored to show the average midpoint of minimum and maximum lease rates for the retail properties within 2 miles.



4. View the REsimplifi Report:

- Create a site and define your trade area, then go into the reports tab and run the "REsimplifi" Report.
- The REsimplifi Report will then generate, pulling in all relevant properties within your defined trade area. You'll see there is a PDF and Excel version of the report. Keep in mind the Excel version will contain more details on each property.

